# UNITED STATES SECURITIES AND EXCHANGE COMMISSION

Washington, D.C. 20549

### FORM 8-K

### CURRENT REPORT

Pursuant to Section 13 or 15(d) of the Securities Exchange Act of 1934

Date of Report (Date of earliest event reported): February 16, 2022

### SELECTA BIOSCIENCES, INC.

(Exact name of registrant as specified in its charter)

**Delaware**(State or other jurisdiction of incorporation)

**001-37798** (Commission File Number)

26-1622110 (IRS Employer Identification No.)

65 Grove Street, Watertown, MA 02472

(Address of principal executive offices)(Zip Code)

(617) 923-1400

Registrant's telephone number, including area code

N/A

(Former name or former address, if changed since last report)

Check the appropriate box below if the Form 8-K filing is intended to simultaneously satisfy the filing obligation of the registrant under any of the following provisions:

_	Written communications pursuant to Rule 425 under the Securities Net (17 Cr R 250.425)
	Soliciting material pursuant to Rule 14a-12 under the Exchange Act (17 CFR 240.14a-12)
	Pre-commencement communications pursuant to Rule 14d-2(b) under the Exchange Act (17 CFR 240.14d-2(b))
	Pre-commencement communications pursuant to Rule 13e-4(c) under the Exchange Act (17 CFR 240.13e-4(c))

### Securities registered pursuant to Section 12(b) of the Act:

Title of each class	Trading Symbol(s)	Name of each exchange on which registered	
Common Stock (Par Value \$0.0001)	SELB	The Nasdaq Stock Market LLC	

Indicate by check mark whether the registrant is an emerging growth company as defined in Rule 405 of the Securities Act of 1933 (§230.405 of this chapter) or Rule 12b-2 of the Securities Exchange Act of 1934 (§240.12b-2 of this chapter).

Emerging growth company 0

If an emerging growth company, indicate by check mark if the registrant has elected not to use the extended transition period for complying with any new or revised financial accounting standards provided pursuant to Section 13(a) of the Exchange Act. 0

### Item~7.01.~Regulation~FD~Disclosure.

Selecta Biosciences, Inc. (the "Company") from time to time presents and/or distributes to the investment community at various industry and other conferences slide presentations to provide updates and summaries of its business. A copy of its current corporate slide presentation is attached to this Current Report on Form 8-K as Exhibit 99.1. The Company undertakes no obligation to update, supplement or amend the materials attached hereto as Exhibit 99.1.

The information in Item 7.01 of this Form 8-K, including Exhibit 99.1 attached hereto, shall not be deemed "filed" for purposes of Section 18 of the Securities Exchange Act of 1934, as amended (the "Exchange Act") or otherwise subject to the liabilities of that section, nor shall it be deemed incorporated by reference in any filing under the Securities Act of 1933, as amended, or the Exchange Act, except as expressly set forth by specific reference in such a filing.

### Item 9.01. Financial Statements and Exhibits.

(d) Exhibits

The following exhibit relating to Item 7.01 shall be deemed to be furnished, and not filed.

Exhibit No.	Description
99.1 104	Corporate slide presentation of Selecta Biosciences, Inc. dated February 2022  Cover Page Interactive Data File (embedded within the Inline XBRL document)

### SIGNATURES

Pursuant to the requirements of the Securities Exchange Act of 1934, the registrant has duly caused this report to be signed on its behalf by the undersigned hereunto duly authorized.

SELECTA BIOSCIENCES, INC.

Date: February 16, 2022 By:

/s/ Carsten Brunn, Ph.D.
Carsten Brunn, Ph.D.
President and Chief Executive Officer



### Safe harbor / disclaimer


Any statements in this presentation about the future expectations, plans and prospects of Selecta Biosciences, Inc. ("the company"), including without limitation, statements regarding the progress of the clinical development of \$E.1.212, the potential of immilior\* to reduce AAV vector immunogenicity and enables re-doing of AAV gene therapy and other gene therapies without neutralizing antibody formation or loss of therapies and experiences. In the intercipated imaging of percentical storoidage studies or other stackles, including distinct unless in AaV, gene therapy and other gene therapy, including when results from any studies, of that light the temporary of the product conditates to treat ig Abeptropathy and/or primary billary changits, the liming of commencement, completion or enrollment of direct trials for candidates to treat ig Abeptropathy and/or primary billary changits, the liming of commencement, completion or enrollment of direct trials for candidates to treat ig Abeptropathy and/or primary billary changits, the liming of commencement, completion or enrollment of direct trials for candidates to treat ig Abeptropathy and/or primary billary changits, the liming of commencement, completion or enrollment of direct trials for candidates to treat ig Abeptropathy and/or primary billary changits, the liming of commencement, completion or enrollment of direct trials for candidates to treat ig Abeptropathy and/or primary billary changits, and the commencement of direct trials for candidates to treat ig Abeptropathy and/or primary billary changits, and the commencement of the primary primary billary changits and the commencement of the primary primary billary of the company's annual changits and the company's imm70th technology to induce the primary p



electa Biosciences Corporate Presentation - Feb. 2022



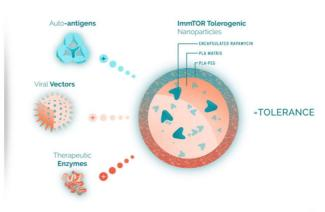
### Investment Highlights





### $ImmTOR\ is\ a\ \underline{precision\ immune\ tolerance}\ platform\ with\ broad\ applicability$

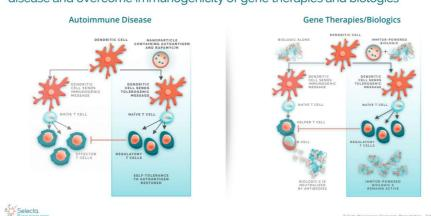
ImmTOR combines
nanoparticle technology
with an FDA approved
anti-inflammatory and
immunomodulatory drug,
and is designed to
generate antigen-specific
immune tolerance when
combined with an antigen
of interest





Selecta Biosciences Corporate Presentation - Feb. 2022

# ImmTOR could potentially be applied to restore self tolerance in autoimmune disease and overcome immunogenicity of gene therapies and biologics



### ImmTOR-IL: ImmTOR plus IL-2 agonist

Evolution of the ImmTOR Platform

Synergistic activity of ImmTOR and a Treg-selective IL-2:

- Observed to increase the magnitude and durability of antigen-specific Treg expansion when compared to either ImmTOR or IL-2 alone
- Proof of concept human data of ImmTOR alone and IL-2 alone lowers the translational risk and provides further confidence in the clinical utility of this synergistic approach
- Potential to enable lower and fewer doses of ImmTOR, with applications across biologic therapies and autoimmune disease indications



	IL-2 Mutein	ImmTOR	ImmTOR-IL
Induce Tregs	×	~	<b>~</b>
Expand Tregs	~	×	~
Antigen-specific	×	~	<b>~</b>
	Expansion of all pre- existing Tregs	Induction of target antigen-specific Tregs	Induction and expansion of antigen- specific Tregs



electa Biosciences Corporate Presentation - Feb. 2022

### Aiming to restore self tolerance to auto antigens and power biologics



### Tolerogenic Therapies

ImmTOR could provide targeted immune tolerance to auto antigens

Autoimmune disease affects more than 24M people in the US alone<sup>6</sup>



### Gene Therapies

ImmTOR potentially enables redosing of transformative gene therapies



### Biologic Therapies

ImmTOR is designed to address the immunogenicity of biologics

80% of rare disease has a known monogenic cause<sup>5</sup> and most gene therapy trials use AAV vectors

Over 200,000 patients between IgAN and chronic refractory gout in the US alone<sup>1,2,3,4</sup>



Selecta.

I. https://www.orgha.neidsaa/spino/Proten/Gerger-Re-Pro10231.pdf
2. Anthriss & Rheumanings (ed 71, No. 6, June 2019 pp 99) 999
3. ARTHRITS & RHEUMARISM (vol. 63, No. 10, October 2011, pp 3136-3141)

# A diversified and growing wholly-owned pipeline Indication Antigen Preclinical Phase 1 Phase 2 Phase 3 Recent and Upcoming Milestones Commercial Rights TOLEROGENIC THERAPIES Primary biliary cholangitis (PBC) FOCE2 Undisclosed GENE THERAPIES Methylmalonic acidemia (MMA) ANV (beretype undisclosed) SEL-302 Ornithine Transcarbamylase (OTC) Deficiency Anvirotic SEL-313 Gene therapy Ing processes Isotoria (cond) BIOLOGIC THERAPIES IgA nephropathy (IgAN) Candidate Selection 2022 Selecta. Selecta Biosciences Corporate Presentation - Feb. 2022 10

# Unlocking the value of our platform through collaborations Selecta has entered strategic transactions to further optimize the value of the ImmTOR platform

Collaboration	AskBio	()sobi	SAREPTA	CYRUS	Takeda		/IS GINKGO BIOWORKS	GINKGO BIOWORKS
Year	2019	2020	2020	2021	2021	2021	2021	2022
ImmTOR Approach	Gene Therapy	Biologic	Gene Therapy	Autoimmune	Gene Therapy	Gene Thera	py Biologic	Gene Therapy
Agreement	Strategic Collaboration and License Agreement	License Agreement (Global, ex. China)	Research Option and License Agreement (Global)	Collaboration to engineer proprietary IL-2 protein agonists	Strategic licensing agreement to develop targeted, next-generation gene therapies	Strategic licen agreement t enable the do of gene thera	to develop targeted,	Strategic licensing agreement to develop next- generation AAV Capsids
Indications	Pompe/ Undisclosed	Chronic refractory gout	DMD and certain LGMD subtypes	Autoimmune and deleterious immune indications	Lysosomal storage disorders	AAV Mediate Gene Therap	Undisclosed	Undisclosed
Indication		Antigen	Predir	nical Phase 1	Phase 2	Phase 3 R	ecent/Upcoming Milestones	Commercial Rights
Chronic Refractory Gou	it	Pegadricase					Phase 3 data H2 2022	@sobi
Pompe disease		Undisclosed						AskBio
Duchenne muscular dy	strophy (DMD)	Undisclosed						SAREPTA
Limb-girdle muscular o	lystrophy (LGMD)	Undisclosed						SAREPTA
Two indications for lust	osomal storage disorder:	Undisclosed						Takeda



### Striving to restore self-tolerance in autoimmune diseases

ImmTOR + IL-2 has the potential to be a best-in-class approach



Solution

>> The current standard of care for autoimmune diseases is broad immunosuppression, which is associated with side effects and leaves patients vulnerable to serious infection and malignancies

There is a significant need for  $\frac{1}{2}$  and  $\frac{1}{2}$  a



>> Our approach to autoimmune disease is designed to restore natural self-tolerance by administering ImmTOR with nanoparticle-encapsulated self-antigens thus avoiding the need for chronic and systemic immune suppression

By developing a proprietary Treg-selective IL-2 to combine with ImmTOR and autoantigens Selecta is advancing our precision immune tolerance platform with the aim of expanding antigen-specific Tregs and enhancing durability of tolerance



>> There are roughly 80 autoimmune conditions that affect as much as 4.5% of the world's population\*. 24M+ individuals in the US alone are affected by autoimmune diseases\*\*



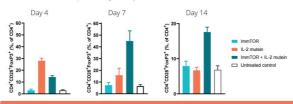
\*\*Autoimmune Disease, by the Numbers" in Scientific American 325, 3, 31-33 (September 2021), doi:10.1038/scientificamerican0921-31
\*\*\*https://www.niehs.nh.gov/health/topics/cond/dons/autoimmune/index.cfm

### Expanding the platform by amplifying the effect of ImmTOR with IL-2

ImmTOR was observed to increase the level and durability of Treg expansion

- Synergistic activity in increasing the percentage and durability of Treg expansion in the spleen
   Opportunity to restore tolerance in a wide range of autoimmune diseases
   Potential to create a "best in class" IL-2 therapy by combining it with ImmTOR

### Splenic regulatory T cells

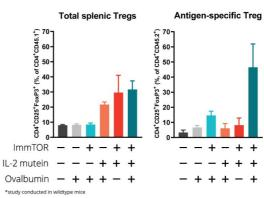


### Induction and expansion of antigen-specific Treg

Observed a significant expansion of <u>antigen-specific Treg\*</u> with a single dose of ImmTOR in combination with an IL-2 mutein + antigen

With superior expansion and durability of total Tregs, Selecta potentially has a best in class IL-2 therapy.

However, with an approximately 3fold increase in antigen-specific Tregs, this data shows the opportunity to enable a "first in class" therapy for autoimmune disorders

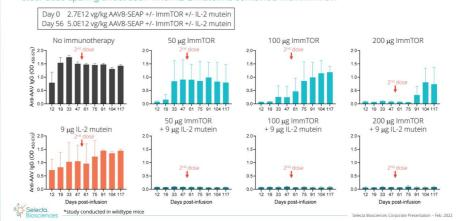




Selecta Biosciences Corporate Presentation - Feb. 2022 15

# Superior anti-AAV antibody inhibition observed when IL-2 is combined with ImmTOR

Clear dose sparing effect seen when IL-2 mutein is combined with ImmTOR\*

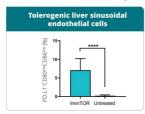


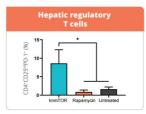
### An ImmTOR-based approach to treating primary biliary cholangitis (PBC)

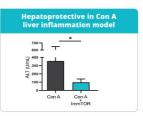
Selecta intends to co-administer ImmTOR with PDC-E2, the autoantigen implicated in PBC

- Autoimmune disorder where the body mistakenly attacks tissue in the liver, leading to inflammation, damage and scarring of the small bile ducts
   More common in women, PBC is one of the most common autoimmune diseases affecting nearly 1:1000 women over the age of 40¹
   Patients with PBC are desperately in need of a highly-targeted, liver-directed approach to treating the root cause of the disorder

### We believe ImmTOR is ideally suited to address PBC







PBC is a T-cell mediated disease driven by a well-defined antigen, ImmTOR biodistributes to the liver and induces a tolerogenic environment, ImmTOR shows hepatoprotective properties in liver injury models

Selecta.
Blosciences

1. https://rarediseases.org/rare-diseases/primary-biliary-cholangitis/



### AAV gene therapies are coming of age but still have challenges

Selecta has platform technologies to potentially address many key challenges facing the modality



>> The formation of neutralizing antibodies (NAbs) after AAV vector administration prevents redosing due to the potentially dangerous immune response that would follow a second or third gene therapy administration. Adverse patient events related to high vector doses is inextricably linked to immunogenicity\*

 $Pre-existing\ immunity\ to\ AAV\ vectors\ excludes\ significant\ numbers\ of\ patients\ who\ would\ potentially\ benefit\ from\ treatment\ by\ AAV\ gene\ therapies.$ 



>>> ImmTOR – Human proof of concept shows the ability of ImmTOR to inhibit the formation of neutralizing antibodies to AAV vectors. Extensive preclinical work shows the potential for improved and more durable transgene expression upon the first dose and potential hepatoprotective benefits of immTOR

 $\label{eq:continuous} \textbf{Xork} - \textbf{Cleaves} \ \text{human} \ \text{IgG} \ \text{specifically} \ \text{and} \ \text{efficiently, but shows low cross reactivity to human sera potentially opening} \ \text{up} \ \text{a} \ \text{treatment} \ \text{window} \ \text{for those with pre-existing immunity to AAV vectors}$ 



>> Xork could potentially make patients with pre-existing immunity to AAV vectors eligible for treatment.

I F

ImmTOR, by inhibiting the formation of neutralizing antibodies, could make redosing of gene therapies possible.

Functional benefit could be maintained or restored with additional doses. Safer and more efficacious dosing regimens could be implemented.

Selecta has partnered its technologies with leading gene therapy companies  $% \left\{ 1,2,...,2,...\right\}$ 

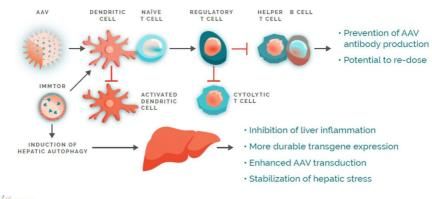


Flotte TR. 2020. Hum Gene Ther 31:398-399

Selecta Biosciences Corporate Presentation – Feb. 2022

### Potential for ImmTOR to enhance AAV gene therapies

Safer, more durable AAV gene therapy treatments are within reach



particular and the second seco

### Aiming to simultaneously address two key challenges in AAV gene therapy

The combination of ImmTOR and Xork could make gene therapy both accessible and re-dosable




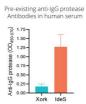






- Potential to increase the number of patients eligible for gene therapy by mitigating pre-existing anti-AAV antibodies
- Potential to enable re-dosing by mitigating the de novo formation of anti-AAV antibodies
- Xork is an IgG protease derived from a nonhuman pathogen
- Xork cleaves human IgG specifically and efficiently, but shows low cross reactivity to human sera







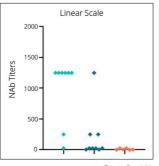
Selecta Biosciences Corporate Presentation - Feb. 2022

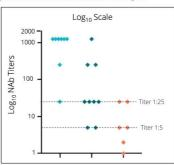
# ImmTOR could enable safer, more efficacious gene therapy treatments ImmTOR is designed to be dose sparing – a key safety consideration and manufacturing benefit Day 0 Set1 vg/kg AAV-SEAP Set1 vg/kg AAV-SEAP + ImmTOR 25e11 vg/kg AAV-SEAP Set1 vg/kg AAV-SEAP Set1 vg/kg AAV-SEAP Set1 vg/kg AAV-SEAP Two doses of Set1 vg/kg with ImmTOR provides comparable expression as single dose of 25e11 vg/kg AAV-SEAP Time after initial AAV treatment (d)

Selecta.

### Single dose ImmTOR inhibited formation of anti-AAV8 NAb at day 30 $\,$

100% of subjects dosed with 0.3 mg/kg lmmTOR had NAb titers ≤1:25 at Day 30 67% of subjects dosed with 0.3 mg/kg lmmTOR had NAb titers ≤1:5 at Day 30

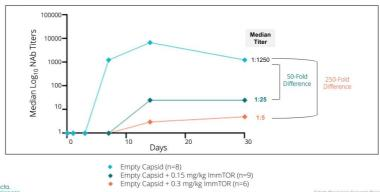




Empty Capsid (n=8)
 Empty Capsid + 0.15 mg/kg lmmTOR (n=9)
 Empty Capsid + 0.3 mg/kg lmmTOR (n=6)

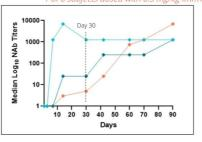
# Single dose ImmTOR inhibited formation of median anti-AAV8 NAb in a dose-dependent manner at day 30 $\,$

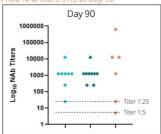
1:5 Median NAb titers in subjects dosed with 0.3 mg/kg ImmTOR at Day 30 250-fold lower median NAb titers in subjects dosed with 0.3 mg/kg ImmTOR at Day 30



### Subjects treated with a single dose of ImmTOR developed delayed NAb formation by day 90

Two additional doses of ImmTOR may be required to maintain control beyond Day 30 of 6 subjects dosed with 0.3 mg/kg ImmTOR had NAb titers ≤1:25 at Day 90 1 of 6 subjects dosed with 0.3 mg/kg ImmTOR had NAb titers ≤1:5 at Day 90



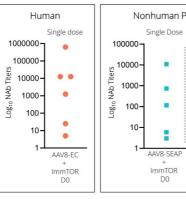


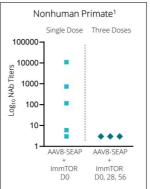
Empty Capsid (n=8)
 Empty Capsid + 0.15 mg/kg ImmTOR (n=9)
 Empty Capsid + 0.3 mg/kg ImmTOR (n=6)

Selecta.

Bloscience

# Empty capsid data in-line with single dose ImmTOR NHP data at day 90 Three monthly doses of ImmTOR provides durable inhibition of NAbs in NHP $\,$







<sup>1</sup>ESGCT 2021 Poster 003

### Summary and conclusions

- AAV8 empty capsids elicited a strong immune response with peak median anti-AAV8 NAb titers of 1:6875
- ImmTOR inhibited the formation of anti-AAV8 NAb in a dose-dependent manner at Day 30

ImmTOR Dose	Subjects ≤ 1:5 NAb titer	Subjects ≤ 1:25 NAb titer	Median titers	Fold difference from control
0.15 mg/kg	22%	67%	1:25	50
0.30 mg/kg	67%	100%	1:5	250

- After Day 30, 2 of 6 subjects treated with 0.3 mg/kg ImmTOR maintained NAb titers ≤25, while remaining ImmTOR-treated subjects showed delayed formation of NAb reaching control levels by Day 90
- Animal studies suggest that if NAb are inhibited at Day 30, administration of two additional monthly doses of ImmTOR may maintain control of NAb beyond 90 days
- Safety findings included AEs previously observed with ImmTOR (Stomatitis & Rash). Asymptomatic and transient laboratory changes in subjects receiving ImmTOR were seen in 2 subjects with mild to moderate thrombocytopenia and 1 subject with grade 3 hypertriglyceridemia
- This promising study in healthy volunteers provides support for the potential use of ImmTOR for the inhibition of neutralizing antibodies to AAV8 in gene therapy clinical trials

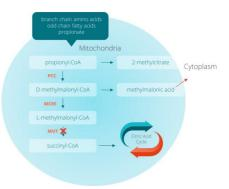


Solorta Biorcionese Competato Brocostation - Esb. 2022

27

## SEL-302 - Gene therapy program for the treatment of MMA IND filed in $Q3\ 2021$


- Methylmalonic acidemia (MMA) is a rare monogenic metabolic disease with a potential live birth incidence of between 1:25,000 and 1:48,000  $^{\rm 1}$
- Majority of patients have mutations in the mitochondrial methylmalonyl-CoA mutase (MUT) gene
- Metabolic instability, particularly in the liver, can cause hyperammonemia and production of other toxic metabolites
- Metabolic crisis can cause irreversible neurocognitive damage, stunted growth, chronic kidney disease and premature death
- Only effective treatment is liver transplantation at an early age
- Selecta is developing an AAV gene therapy combined with ImmTOR for the treatment of MMA (SEL-302)





https://www.genome.gov/Genetic-Disorders/MMA-Study-General-Information

electa Biosciences Corporate Presentation - Feb. 2022



### Biologic therapies potentially enhanced by ImmTOR

Unlocking their full potential by potentially ameliorating unwanted immune responses



Solution

Many biologics can be highly immunogenic resulting in suboptimal responses to the standard of care due to the development of anti-drug antibodies (ADAs) after multiple treatments

Patients that develop an immune response to the current standard of care may be forced to discontinue treatment or experience adverse reactions



>> ImmTOR, co-administered with immunogenic therapeutic enzymes, has the potential to ameliorate an immune response to the biologic treatment allowing patients to stay on therapy longer

 $Human\ data\ in\ both\ immunogenic\ enzymes\ and\ gene\ therapy\ AAV\ empty\ capsids\ shows\ the\ promise\ of\ ImmTOR\ in$ enhancing biologics



>> The use of ImmTOR as an adjunct to biologic therapies offers a promising approach to minimize the healthcare and economic burden of ADAs

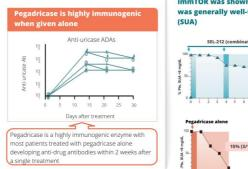
Extensive human data and significant safety data base across multiple biologics demonstrates the broad potential applicability of the technology in immunogenic biologics.



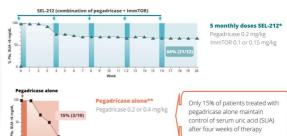
\*Sands, E., Kivitz, A., Delkaan, W. et al. Tolerogenic nanoparticles mitigate the formation of anti-drug antibodies against peg/lated uricase in patients with hyperuricemia. Nat Commun 13, 272 (2022). https://doi.org/10.1038/s41467-021-27945-7

### SEL-212 is a late-stage enzyme therapy program in chronic refractory gout

ImmTOR markedly improved patient response to the enzyme pegadricase in a Phase 2 trial



ImmTOR was shown to ameliorate the immune response to pegadricase and was generally well-tolerated resulting in sustained control of serum uric acid (SUA)





lecta Biosciences Corporate Presentation - Feb. 2022

hly dosing cohorts of the SEL-212/201 trial ricase alone cohorts from the SEL-037/101, SEL-212/101, and SEL-212/201 trials

### Patients most in need reaped greater benefits from our therapy

Observed a delta of 19% points for SEL-212 versus pegloticase for patients with visible tophi at baseline

### Patients with tophi at baseline:

- Represent the most severely affected population of gout patients

  Are less likely to achieve target SUA levels on conventional oral lowering therapies and have increased gout-related emergency room visits, hospitalizations, gout-related surgeries, and co-morbidities

  Have increased prevalence of swollen and tender joints and chronic kidney disease
- Have increased risk of mortality

Evaluation Period		SEL-212		pegloticase		Treatment Difference <sup>2</sup>	
(Month)	Data Set						
Month 3 and 6	PP	26	58%	26	39%	19	
combined	ITT	35	57%	34	42%	16	

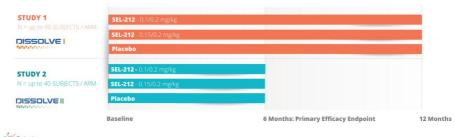
Number of patients with tophi with Responder Assessment
 Treatment difference = SEL-212 percent responder - pegloticase percent responder. Rounded to nearest integer



### SEL-212 phase 3 DISSOLVE program design

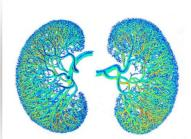
Evaluating SEL-212 in a pivotal phase 3 program versus placebo, with topline data expected in Q4 2022

- 2 double blinded placebo-controlled trials of SEL-212 (0.1 mg/kg & 0.15 mg/kg ImmTOR)
   Both studies have a 6-month primary endpoint of serum uric acid (SUA) < 6 mg/dL at month 6, and DISSOLVE I has a 6-month safety extension; secondary endpoints include tender and swollen joint counts, tophus burden, patient reported outcomes of activity limitation and quality of life and gout flare incidence</li>
   Randomized 1:1:1 against Placebo with between 210 and 240 treated subjects
   Dissolve 1 fully enrolled as of Q4 2021



### Opportunity to address unmet medical needs for the treatment of IgAN

- Immunoglobulin A nephropathy (IgAN) is a leading cause of chronic kidney disease (CKD) and renal failure with 30-40% of patients reaching end-stage renal disease; approximately 100,000 patients in the U.S. and only one approved therapy
- Caused by deposits of the protein immunoglobulin A (IgA) inside the filters (glomeruli) in the kidney which may lead to presence of blood (hematuria) and protein (proteinuria) in urine and progressive renal insufficiency/failure
- Current treatments fail to address the root cause of the disease and are focused on protecting the kidney from further damage by reducing IgA1 production, controlling blood pressure, cholesterol, and inflammation
- Selecta is developing a candidate for the treatment of IgAN combining ImmTOR with an IgA protease to remove injurious IgA from kidneys and improve markers of renal dysfunction





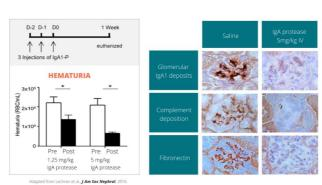
electa Biosciences Corporate Presentation - Feb. 2022

34

### Combining ImmTOR with IgA protease for the treatment of IgAN

Building on the clinical data from the SEL-212 program and strong preclinical data in IgA

- Selecta intends to co-administer ImmTOR with its proprietary IgA protease to address IgA nephropathy
- Mice expressing human IgA1 and sCD89 develop spontaneous IgA nephropathy
- Treatment with IgA protease clears glomerular IgA1 deposits and associated inflammation and hematuria
- IgA Protease candidate selection and initiation of IND enabling studies in 2022





Selecta Biosciences Corporate Presentation - Feb. 2022



### Experienced management team positions Selecta for success



### Financial information at-a-glance

Company has funding into the third quarter of 2023

### **~\$140.0** MILLION

ash on hand as of September 30, 2021



Current funding expected to support development across pipeline programs including:

- Phase 1 clinical trial initiation and preliminary SEL-302 data in MMA
- Enzyme candidate selection and IND enabling studies in IgA Nephropathy
- Develop a proprietary IL-2 mutein to combine with ImmTOR. Advance and expand our immune tolerance platform into autoimmune disease
- Top-line data from Phase 3 DISSOLVE program of SEL-212 in chronic refractory gout
- Advance autoimmune disease program in PBC



Includes cash, cash equivalents, marketable securities and restricted cash.

Selecta Biosciences Corporate Presentation - Feb. 2022

### Investment Highlights



-

